CAMBRIDGE INTERNATIONAL EXAMINATIONS International General Certificate of Secondary Education

PHYSICS 0625/05

Paper 5 Practical Test

May/June 2003

1 hour 15 minutes

ANSWER BOOKLET

READ THESE INSTRUCTIONS FIRST

Write your Centre number, candidate number and name on all the work you hand in.

Write in dark blue or black pen in the spaces provided on this Answer Booklet.

You may use a soft pencil for any diagrams, graphs or rough working.

Do not use staples, paper clips, highlighters, glue or correction fluid.

All of your answers should be written in this Answer Booklet: scrap paper must not be used.

Answer all questions.

Graph paper is provided in this Answer Booklet. Additional sheets of graph paper should be used only if it is necessary to do so.

At the end of the examination, fasten any additional answer paper used securely to this Answer Booklet.

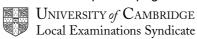
If you have been given a label, look at the details. If any details are incorrect or missing, please fill in your correct details in the space given at the top of this page.

Stick your personal label here, if provided.

For Examiner's Use		
1		
2		
3		
4		
TOTAL		

This document consists of **7** printed pages and **1** blank page.

SP (AT/KN) S47469/2 © CIE 2003



[Turn over

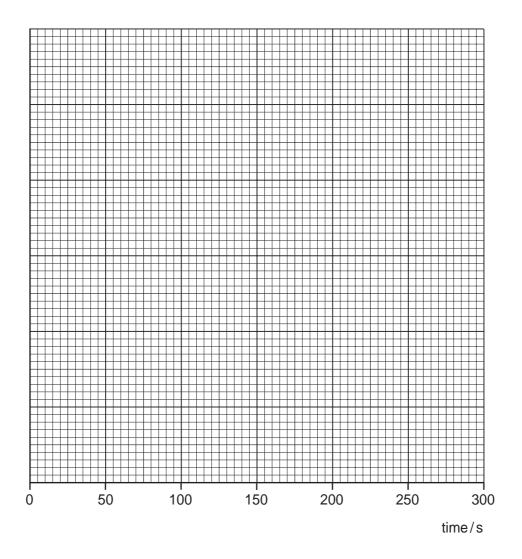
1 (a) – (c)

time/	T _A /	T _B /
0		
30		
60		
90		
120		
150		
180		
210		
240		
270		
300		

[6]

(e)	Statement of which thermometer heated up more quickly	
	Justification	
		 [3]

(d)



[6]

0625/05/AB/M/J/03 [Turn over

- 2 (a) Record of d
 - (b) Diagram

[2]

[2]

(c) Calculation of r

r =

[1]

(d) Record of *h*

[1]

(e) Calculation of V using the equation $V = \pi r^2 h$

V =

[1]

(f) Record of readings taken and calculation to find the circumference c

c =

[2]

(g) Calculation of V using the equation $V = \frac{c^2h}{4\pi}$.

V =

[1]

(h) Calculation of A

A =

[3]

(i) Estimate of v

V =

[1]

(j) Calculation of G using the equation G = A - v

G =

[1]

3 (a) – (f)

circuit	I/	V/	R/
series			
parallel			

[7]

(g) Calculation of the ratio

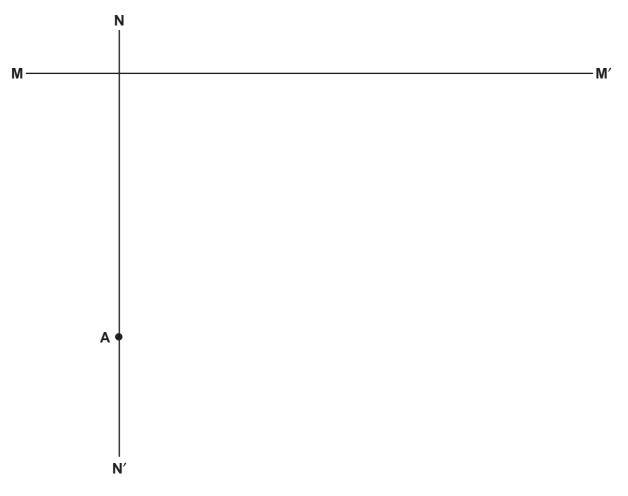
resistance of lamps in series resistance of lamps in parallel

ratio =	Γ.	4
Idii =	١.	7

(h) Circuit diagram

[4]

4 (a) – (f)



[7]

(g) Record of x

(h) Record of y

(i) Calculation of the ratio $\frac{x}{y}$

$$\frac{x}{y} = \dots$$
 [4]

BLANK PAGE